

## **LEEDS CITY**

SCHOOL SYSTEM SNAPSHOT: 2020 EDITION\*
P.O. Box 1083 | Leeds, AL 35094 | (205) 699-5437, Ext. 7

Superintendent Board Members John J. Moore

Jeff Hudson, Dr. Aaron Moyana, Chad Anderson, Kathy P. Dutton, Scott Sisk

## By the Numbers

	Schools <sup>1</sup>	4
V <sub>1</sub>	Students/ADM <sup>2</sup>	1,869
14	Free & Reduced Lunch	. 50%
/ <b>^</b>	Community Eligibility Program	. 39%
	Number of Route Buses <sup>3</sup> State-Funded Buses <sup>4</sup>	_
	Students Bused	
Å	Full-Time Employees  Teachers	218 127
	Principals/ Assistant Principals	7
	Counselors	5
	Librarians	3
	Other Certified Employees	. 4
	Support Personnel	72

<sup>&</sup>lt;sup>1</sup> Schools with enrollment, including Alternative and Career Technical Education



\$1,453,487

Cost of One Month's Operation <sup>5</sup>

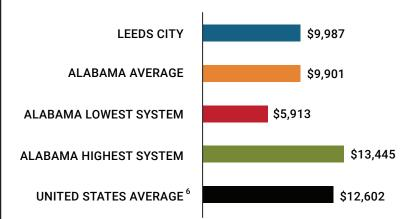


1.37

Number of Months Reserve Balance

# Compare Your School System

**Total Per-Pupil Expenditures (PPE)** 



## **Leeds City**

**Per Pupil Expenditures** 

Federal PPE Rank \_\_\_\_\_109

State PPE Rank \_\_\_\_\_\_75

Local PPE Rank \_\_\_\_\_27



Per Pupil Expenditures among 137 systems

OVERALL SYSTEM RANK 53

<sup>&</sup>lt;sup>2</sup> Average Daily Membership

 $<sup>^{\</sup>rm 3}$  Data collected in FY16 and used for FY18 funding

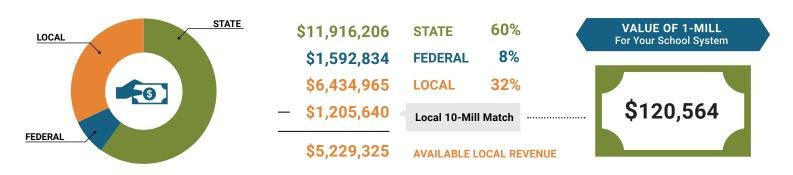
 $<sup>^{\</sup>rm 4}$  Percent of school system bus fleet renewal eligible for state funding

 $<sup>^{\</sup>rm 5}$  Calculation excludes Transportation Fleet Renewal and Public School Fund Capital Outlay

 $<sup>^{\</sup>rm 6}$  2017-2018 NEA Rankings of the States

## **School System Revenue**

#### How was your school system funded?1

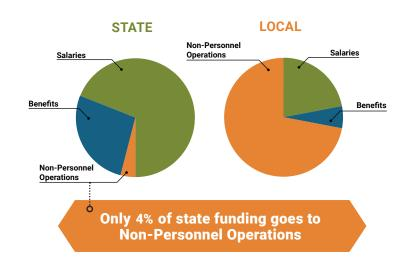


## **School System Spending**

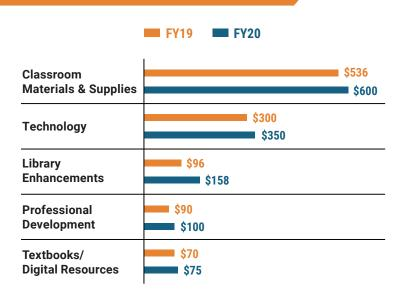
How did your school system spend state & local dollars?

	STATE SPENDING <sup>2,3</sup>	LOCAL SPENDING <sup>2</sup>
Salaries	\$8,560,881	\$1,065,661
Benefits	\$3,369,366	\$288,040
Non-Personnel Operations	\$518,915	\$3,430,537
TOTAL	\$12,449,162	\$4,784,238

Revenues and expenditures may contain nominal variances



## **Instructional Support**



## **Educational Advancement** & Technology Fund



<sup>4</sup>These one-time supplemental funds may be used for repairs and deferred maintenance, classroom instructional supplies, insurance for facilities, transportation, technology and school safety measures.

### **System Debt**

TOTAL DEBT<sup>5</sup> \$49,854,925 **DEBT PER STUDENT** 

\$26,675

<sup>5</sup>The debt totals in system audit reports may differ due to audit adjustments



Sally Smith, J.D. **Executive Director** 

Lissa Tucker, J.D. Director of Government Relations 43 South Jackson Street Montgomery, Alabama 36104

1-800-562-0601 | AlabamaSchoolBoards.org



@AlaSchoolBoards f Facebook.com/AlabamaSchoolBoards

<sup>&</sup>lt;sup>2</sup> Does not include debt service or capital outlay

<sup>3</sup> Includes 10-mill match